


Introductory sub-table (I)(a)

Name of the Company: DRILLCO METAL CARBIDES LIMITED			
Scrip Code:505693	Name of the scrip: DRLCOME	class of security:EQUITY	
Quarter ended: 30.09.2012			
Partly paid-up shares:-			
	No. of partly paid-up shares	As a % of total no. of partly paid-up shares	As a % of total no. of shares of the company
Held by promoter/promoter group	0	0	0
Held by public	0	0	0
		0	
Total - D	0	0	0
Outstanding convertible securities:-			
	No. of outstanding securities	As a % of total no. of outstanding convertible securities	As a % of total no. of shares of the company, assuming full conversion of the convertible securities
Held by promoter/promoter group	0	0	0
Held by public	0	0	0
Total - E	0	0	0
Warrants:-			
	No. of warrants	As a % of total no. of warrants	AS a % of total no. of shares of the company, assuming full conversion of warrants
Held by promoter/promoter group	0	0	0
Held by public	0	0	0
Total - F	0	0	0
Total paid-up capital of the company, assuming full conversion of warrants and convertible securities		2194375	



Statement Showing Shareholding Pattern

		Table (I)(a)					Shares Pledged or otherwise encumbered	
Category code	Category of Shareholder	Number of Shareholders	Total number of shares	Number of shares held in dematerialized form	Total shareholding as a percentage of total number of shares		Number of shares	As a percentage (X) = (VIII)/(IV)*100
					As a percentage of (A+B) ¹	As a percentage of (A+B+C)		
(I)	(II)	(III)	(IV)	(V)	(VI)	(VII)	(VIII)	(X)
(A)	Shareholding of Promoter and							
1	Indian							
(a)	Individuals/ Hindu Undivided Family	4	763125	762725	34.78	34.78	0	0.00
(b)	Central Government/ State Government(s)	0			0.00	0.00	0	0.00
(c)	Bodies Corporate	0	0	0	0.00	0.00	0	0.00
(d)	Financial Institutions/ Banks	0	0	0	0.00	0.00	0	0.00
(e)	Any Others(Specify)	0	0	0	0.00	0.00	0	0.00
(e-i)					0.00	0.00		0.00
(e-ii)								
	Sub Total(A)(1)	4	763125	762725	34.78	34.78	0	0.00
2	Foreign							
a	Individuals (Non-Residents Individuals/ Foreign Individuals)	0	0	0	0.00	0.00	0	0.00
b	Bodies Corporate	0	0	0	0.00	0.00	0	0.00
c	Institutions	0	0	0	0.00	0.00	0	0.00
d	Qualified Foreign Investor	0	0	0	0.00	0.00	0	0.00
d-i	Any Others(Specify)							0.00
d-ii								
	Sub Total(A)(2)	0	0	0	0.00	0.00	0	0.00
	Total Shareholding of Promoter and	4	763125	762725	34.78	34.78	0	0.00
(B)	Public shareholding							
1	Institutions							
(a)	Mutual Funds/ UTI	0	0	0	0.00	0.00	0	0.00
(b)	Financial Institutions / Banks	4	6000	0	0.27	0.27	0	0.00
(c)	Central Government/ State Government(s)	0	0	0	0.00	0.00	0	0.00
(d)	Venture Capital Funds	0	0	0	0.00	0.00	0	0.00
(e)	Insurance Companies	3	133150	78550	6.07	6.07	0	0.00
(f)	Foreign Institutional Investors	0	0	0	0.00	0.00	0	0.00
(g)	Foreign Venture Capital Investors	0	0	0	0.00	0.00	0	0.00
(h)	Qualified Foreign Investor	0	0	0	0.00	0.00	0	0.00
(h-i)	Any Other (specify)				0.00	0.00		
(h-ii)								
	Sub-Total (B)(1)	7	139150	78550	6.34	6.34	0	0.00
B 2	Non-institutions							




(a)	Bodies Corporate	12	129950	119850	5.92	5.92	0	0
(b)	Individuals				0.00	0.00		
	Individuals -i. Individual shareholders holding nominal share capital up to Rs 1 lakh	1726	435650	16900	19.85	19.85		
I							0	0
II	ii. Individual shareholders holding nominal share capital in excess of Rs. 1 lakh.	6	650700	650700	29.65	29.65	0	0
(c)	Qualified Foreign Investor	0	0	0	0.00	0.00	0	0.00
1	Directors & Relatives	1	200	0	0.01	0.01	0	
2	Non Resident Indians	9	3200	0	0.15	0.15	0	0
3	Hindu Undivided Families	3	1000	700	0.05	0.05	0	0
4	Overseas Corporate Bodies	1	71300		3.25	3.25	0	0
5	Clearing Member	1	100	100	0.00	0.00	0	0
								0
	Sub-Total (B)(2)	1759	1292100	788250	58.88	58.88	0	0
(B)	Total Public Shareholding (B)= (B)(1)+(B)(2)	1766	1431250	866800	65.22	65.22	0	0
	TOTAL (A)+(B)	1770	2194375	1629525	100.00	100.00	0	0.00
(C)	Shares held by Custodians and against which Depository Receipts have been issued							
1	Promoter and Promoter Group	0	0	0	0	0.00	0	0.00
2	Public	0	0	0	0	0.00	0	0
	Sub-Total (C)	0	0	0	0	0	0	0
	GRAND TOTAL (A)+(B)+(C)	1770	2194375	1629525	100.00	100.00	0	0.00
						0.00		#DIV/0!
						0.00		#DIV/0!
						0.00		#DIV/0!



(I)(b) Statement showing holding of securities (including shares, warrants, convertible securities) of persons belonging to the category "Promoter and Promoter Group"

Sr. No.	Name of the shareholder	Details of Shares held		Encumbered shares (*)			Details of warrants		Details of convertible securities		Total shares (including underlying shares assuming full conversion of warrants and convertible securities) as a % of diluted share capital
		Number of shares held	As a % of grand total (A)+(B)+(C)	No.	As a percentage (VI)=(V)/(III)*100	As a % of grand total (A)+(B)+(C) of sub-clause (I)(a)	Number of warrants held	As a % total number of warrants of the same class	Number of convertible securities held	As a % total number of convertible securities of the same class	
(i)		(iii)	(iv)	(v)	(vi)	(vii)	(viii)	(ix)	(x)	(xi)	(xii)
1	Mrs. Kavita Khanna	400	0.02	0	0.00	0.00	0	0	0	0	0.02
2	Mr. Rahul Timbadia	738250	33.64	0	0.00	0.00	0	0	0	0	33.64
3	Kartik Mangalal Timbadia	23400	1.07	0	0.00	0.00	0	0	0	0	1.07
4	Mr. Parth Timbadia	1075	0.05	0	0.00	0.00	0	0	0	0	0.05
	TOTAL	763125	34.78	0	0.00	0.00	0	0	0	0	34.78

(*) The term "encumbrance" has the same meaning as assigned to it in regulation 28(3) of the SAST Regulations, 2011




(D)(c)(i) Statement showing holding of securities (including shares, warrants, convertible securities) of persons belonging to the category "Public" and holding more than 1% of the total number of shares

Sr. No.	Name of the shareholder	Number of shares held	Shares as a percentage of total number of shares (i.e., Grand Total (A)+(B)+(C) indicated in Statement at para (I)(a) above}	Details of warrants		Details of convertible securities		Total shares (including underlying shares assuming full conversion of warrants and convertible securities) as a % of diluted share capital
				Number of warrants held	As a % total number of warrants of the same class	Number of convertible securities held	% w.r.t total number of convertible securities of the same class	
1	GENERAL INSURANCE CORP LTD	53750	2.45	0	0	0	0	2.45
2	LIFE INSURANCE CORPORATION OF INDIA	25650	1.17	0	0	0	0	1.17
3	THE NEW INDIA ASURANCE CO LTD	53750	2.45	0	0	0	0	2.45
4	NCM INTERNATIONAL PVT LTD	118800	5.41	0	0	0	0	5.41
5	AVINASH P KARACHIWALA	146160	6.66	0	0	0	0	6.66
6	KARTIK MAGANLAL TIMBADIA	23400	1.07	0	0	0	0	1.07
7	JOGESHWAR RIJUMAL KARACHIWALA	146110	6.66	0	0	0	0	6.66
8	PRABHUDAS R KARACHIWALA	146110	6.66	0	0	0	0	6.66
9	VIKRAM PARMESHWAR KARACHIWALA	146160	6.66	0	0	0	0	6.66
10	TARUN P KARACHIWALA	46160	2.10	0	0	0	0	2.10
11	EON INVESTMENT LTD	71300	3.25	0	0	0	0	3.25
TOTAL		977350	44.54	0.00	0.00	0.00	0	44.54



(I)(c)(ii) Statement showing holding of securities (including shares, warrants, convertible securities) of persons (together with PAC) belonging to the category "Public" and holding more than 5% of the total number of shares of the company

Sr. No.	Name(s) of the shareholder(s) and the Persons Acting in Concert (PAC) with them	Number of shares	Shares as a percentage of total number of shares {i.e., Grand Total (A)+(B)+(C) indicated in Statement at para (I)(a) above}	Details of warrants		Details of convertible securities		Total shares (including underlying shares assuming full conversion of warrants and convertible securities) as a % of diluted share capital
				Number of warrants	As a % total number of warrants of the same class	Number of convertible securities held	% w.r.t total number of convertible securities of the same class	
1	NCM INTERNATIONAL PVT LTD	118800	5.41	0	0	0	0	5.41
2	AVINASH P KARACHIWALA	146160	6.66	0	0	0	0	6.66
3	JOGESHWAR RIJUMAL KARACHIWALA	146110	6.66	0	0	0	0	6.66
4	PRABHUDAS R KARACHIWALA	146110	6.66	0	0	0	0	6.66
5	VIKRAM PARMESHWAR KARACHIWALA	146160	6.66	0	0	0	0	6.66
TOTAL		703340	32.05	0	0	0	0	32.05



(I)(d) Statement showing details of locked-in shares

Sr. No.	Name of the shareholder		Number of locked-in shares	Locked-in shares as a percentage of total number of shares {i.e., Grand Total (A)+(B)+(C) indicated in Statement at para (I)(a) above}
1	Mrs. Kavita Khanna		400	0.02
2	Mr.Rahul Timbadia		738250	33.64
3	Kartik Maganlal Timbadia		23400	1.07
4	Jalpa karna Timbadia		20000	0.91
5	Mr.Parth Rahul Timbadia		1075	0.05
TOTAL			783125	35.69



(II)(a) Statement showing details of Depository Receipts (DRs)

Sr. No.	Type of outstanding DR (ADRs, GDRs, SDRs, etc.)	Number of outstanding DRs	Number of shares underlying outstanding DRs	Shares underlying outstanding DRs as a percentage of total number of shares {i.e., Grand Total (A)+(B)+(C) indicated in Statement at para (I)(a) above}
1	NIL	0	0	0.00
TOTAL		0	0	0.00

